Kingtronics®

1N5400 THRU 1N5408

GENERAL PURPOSE SILICON RECTIFIER

VOLTAGE RANGE 50 to 1000 Volts **FORWARD CURRENT** 3.0 Ampere

FEATURES

The plastic package carries Underwriters Laboratory

Flammability Classification 94V-0

Construction utilizes void-free molded plastic technique

Low reverse leakage

High forward surge current capability

High temperature soldering guaranteed:

 250° C/10 seconds,0.375"(9.5mm) lead length,

5 lbs. (2.3kg) tension

MECHANICAL DATA

Case: JEDEC DO-201AD molded plastic body

Terminals: Plated axial leads, solderable per MIL-STD-750,

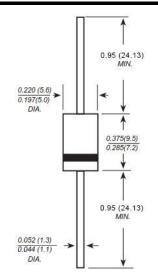
Method 2026

Polarity: Color band denotes cathode end

Mounting position: Any

Weight: 0.04 ounce, 1.10 grams

DO-27



Dimensions in inches and (millimeters)

MAXIMUM RATINGS AND ELECTRICAL CHARACTERISTICS

Ratings at 25°C ambient temperature unless otherwise specified.

Single phase, half wave, 60Hz, resistive or inductive load, for capacitive load derate current by 20%.

onigle phase, than wave, out it, resistive or inductive load, for capacitive load derate current by 20%.												
PARAMETER		SYMBOL	1N 5400	1N 5401	1N 5402	1N 5403	1N 5404	1N 5405	1N 5406	1N 5407	1N 5408	UNIT
Maximum Repetitive Peak Reverse Voltage		V_{RRM}	50	100	200	300	400	500	600	800	1000	Volts
Maximum RMS Voltage		V_{RMS}	35	70	140	210	280	350	420	560	700	Volts
Maximum DC Blocking Voltage		V_{DC}	50	100	200	300	400	500	600	800	1000	Volts
Maximum Average Forward Rectified Current 0.375"(9.5mm) lead length at T _A =75°C		I _(AV)	3.0									Amps
Peak Forward Surge Current 8.3mS single half sine-wave superimposed on rated load (JEDEC Method)		I _{FSM}	100								Amps	
Maximum Instantaneous Forward Voltage at 3.0A		V _F	1.2									Volts
Maximum DC Reverse Current at rated DC Blocking Voltage	T _A = 25°C		10.0									uA
	T _A = 100°C	I _R	250.0									
Typical Junction Capacitance (NOTE 1)		C_{J}	30.0									pF
Typical Thermal Resistance (NOTE 2)		$R_{\theta JA}$	20.0									°C/W
Operating junction and storage temperature range		T_{J} , T_{STG}	-65 to +175									$^{\circ}$

- 1. Measured at 1MHz and applied reverse voltage of 4.0 V D.C.
- 2. Thermal Resistance from Junction to Ambient at 0.375"(9.5mm)lead length, P.C.B. mounted

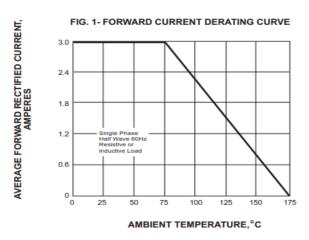
Kingtronics® International Company

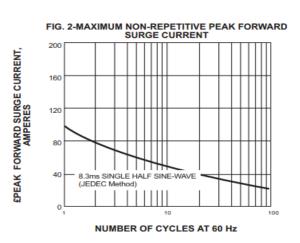
Website: www.kingtronics.com Email: info@kingtronics.com Tel: (852) 8106 7033 Fax: (852) 8106 7099

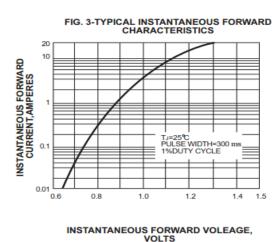
Kingtronics®

1N5400 THRU 1N5408

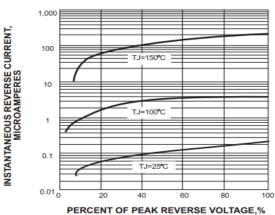
RATINGS AND CHARACTERISTIC CURVES




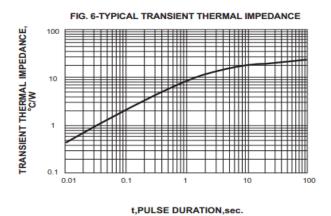












Note: Specifications are subject to change without notice.

Kingtronics ® International Company

Website: www.kingtronics.com Email: info@kingtronics.com Tel: (852) 8106 7033 Fax: (852) 8106 7099